CS6013 - Modern Compilers: Theory and Practise Interprocedural Analysis

V. Krishna Nandivada

IIT Madras

Interprocedural CFA - Call graph

- Inter-procedural CFA constructs a static Call graph
 - A directed multigraph.
- Given a program *P*, consisting of procedures $p_1, p_2 \dots p_n$, the call grpah $G = \langle N, S, E, r \rangle$
- *N* is the set of procedures.
- *S* is the set of call sites labels (e.g. line numbers in TAC).
- *E* ⊆ *N* × *S* × *N*: An edge from (*p*₁, *s*, *n*₂) indicates a call from *p*₁ to *p*₂ at site *s*.

Opening remarks

What have we done so far?

- Compiler overview.
- Scanning and parsing.
- JavaCC, visitors and JTB
- Semantic Analysis specification, execution, attribute grammars.
- Type checking, Intermediate Representation, Intermediate code generation.

CS6013 - Jan 2015

- Control flow analysis.
- Data flow analysis, intra-procedural constant propagation.
- Loop optimizations.

Announcement:

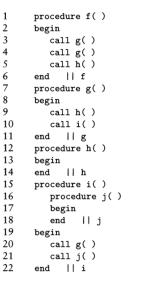
• Assignment 4: ten days to go.

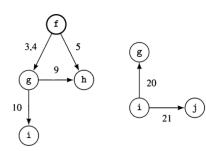
Today:

• Inter-procedural analysis.

V.Krishna Nandivada (IIT Madras)

Example call graph







Constructing the call graph

LabeledEdge = Procedure × integer × Procedure

```
procedure Build_Call_Graph(P,r,N,E,numinsts)
   P: in set of Procedure
   r: in Procedure
   N: out set of Procedure
   E: out set of LabeledEdge
   numinsts: in Procedure \rightarrow integer
begin
   i: integer
   p, q: Procedure
   OldN := Ø: set of Procedure
   N := \{r\}
   E := Ø
   while OldN \neq N do
      p := \bullet(N - OldN)
      OldN := N
      for i := 1 to numinsts(p) do
         for each q \in callset(p,i) do
            N ∪= {q}
            E ∪= {<p,i,q>}
         od
      od
   od
end
       || Build_Call_Graph
V.Krishna Nandivada (IIT Madras)
                                      CS6013 - Jan 2015
```

Interprocedural constant propagation

Two flavors of inter-procedural constant propagation.

- Context insensitive (call site independent) constant propagation.
 - For each procedure in a program identify the subset of its parameters, such that each of the parameter will get a constant value, in every invocation.
 - The return value may be constant for every invocation or none.
- Context sensitive (call site dependent) constant propagation:
 - for each particular procedure called from each particular site, the subset of parameters that have the same constant value each time the procedure is called at that site.
 - For each call site, the return value may be constant or not.

Challenges

- Separate compilation we would not know the complete call graph; wait till the whole program is available.
- Function pointers.
- Overloaded functions and inheritance.

Read yourself.

V.Krishna Nandivada (IIT Madras)

CS6013 - Jan 2015



Interprocedural constant propagation overview

Function constantProp()			
begin			
worklist = {root};			
while worklist is not empty do			
p = worklist.dequeue();			
foreach callsite s in p do			
compute the actuals of <i>s</i> using the formals of <i>p</i> ;			
// Intra-procedural constant propagation			
Say the function being called at s is q ;			
Compute the <i>meet</i> of the current values for the formals of q and the			
actuals at s;			
if constant values of q has changed then			
add q to the worklist;			
v = compute the meet of all the return values of p ;			
Set the return value of p to v;			
foreach call function q that calls p do		1 01 75	
$_$ add q to the worklist			
			E
end			
V.Krishna Nandivada (IIT Madras)	CS6013 - Jan 2015		8 /

5/14

Initialization

- The return value of each function is initialized to \top .
- The constant value of each formal argument is initialized to \top .

Modification to the CP

- Constant value of a function call is given by the constant-return value of the function.
- If the statement is of the form *a* = *foo*(···), set the constant value of *a* to that of the function.

V.Krishna Nandivada (IIT Madras)

CS6013 - Jan 2015

Algorithm

<pre>procedure Intpr_Const_Prop(P,r,Cval) P: in set of Procedure</pre>		
r: in Procedure		
Cval: out Var \rightarrow ICP		
begin		
WL := {r}: set of Procedure		
p, q: Procedure		
v: Var		
i, j: integer		
prev: ICP		
Pars: Procedure \rightarrow set of Var		
ArgList: Procedure × integer × Procedure		
\rightarrow sequence of (Var U Const)		
Eval: Expr × ICP \rightarrow ICP		
construct sets of parameters and lists of arguments		
and initialize Cval() for each parameter		
for each p ∈ P do		
$Pars(p) := \emptyset$		
for i := 1 to nparams(p) do		
Cval(param(p,i)) := T		
Pars(p) U= {param(p,i)}		
od		
for i := 1 to numinsts(p) do		
for each $q \in callset(p,i)$ do		
ArgList(p,i,q) := []		
for j := 1 to nparams(q) do		
$\operatorname{ArgList}(p,i,q) \oplus = [\operatorname{arg}(p,i,j)]$		
od		
od		
od		
V.Krishna Nandivada (IIT Madras) CS6013 - Jan 2015		

Definitions for a formal algorithm

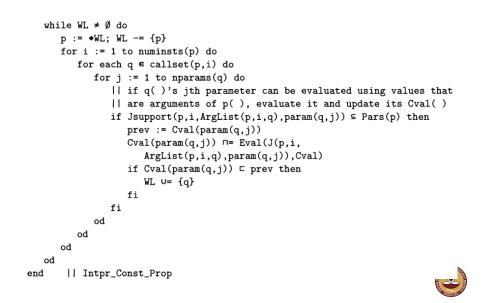
- Jump function: J(p, i, L, x)
 - *i* call site
 - p caller procedure
 - *L* formal arguments of caller
 - *x* a formal parameter of the callee.
 - The jump function maps information about the actual arguments of the call at the call site *i* to *x*.
- Return-jump function: R(p,L)
 - p procedure
 - *L* formal parameters
 - Maps the formal parametes to the return value of the function.
 - If the language admits call-by references:
 R(p,L,x), where x a formal parameter of the callee.
 - Maps the value returned by the formal parameter x.

V.Krishna Nandivada (IIT Madras)

CS6013 - Jan 2015



Algorithm



9/14

• The function J can be thought of as

a function that does all the computation required to compute the actual arguments to the callee in terms of the formal arguments of the caller. And Eval evaluates the return value of J.

- 2 It is a simple function that just represents the argument text. And the Eval function does the actual constant propagation.
- the precision of the constant propagation will depend on the precision of J and Eval

Examples (assuming scheme 1):

- $\bullet\,$ Literal constant: If the argument passed is a constant, then a constant, else $\perp\,$
- Pass-through parameter: If a formal parameter is directly passed or a constant, then pass the constant value, else \perp
- Constant if intra-procedural constant.
- Do a full fledged analysis to determine its value.

CS6013 - Jan 2015



Closing remarks

What have we done today?

- Call graphs.
- Inter-procedural constant propagation.

To read

• Muchnick - Ch 19.1, 19.3.

Next:

• Control tree based data flow analysis, du-chains.



V.Krishna Nandivada (IIT Madras)

CS6013 - Jan 2015

14/14