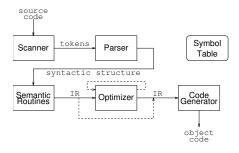
CS3300 - Compiler Design Basic Blocks and CFG

V. Krishna Nandivada

IIT Madras

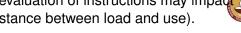
Compiler analysis



- Code optimization requires that the compiler has a global "understanding" of how programs use the available resources.
- It has to understand how the control flows (control-flow analysis) in the program and how the data is manipulated (data-flow analysis)
- Control-flow analysis: flow of control within each procedure.
- Data-flow analysis: understanding how the data is manipulated the program.

Challenges in the back end

- The input to the backend (What?).
- The target program instruction set, constraints, relocatable or not (adv/disadv?), machine code or assembly?
- Instruction selection (undecidable): maps groups of IR instructions to one or more machine instructions. Why not say each IR instruction maps to one more more machine level instructions?
 - Easy, if we don't care about the efficiency.
 - Choices may be involved (add / inc); may involve understanding of the context in which the instruction appears.
- Register Allocation (NP-complete): Intermediate code has temporaries. Need to translate them to registers (fastest storage).
 - Finite number of registers.
 - If cannot allocate on registers, store in the memory will be expensive.
 - Sub problems: Register allocation, register assignment, spill location, coalescing. All NP-complete.
- Evaluation order: Order of evaluation of instructions may impact the code efficiency (e.g., distance between load and use).



V.Krishna Nandivada (IIT Madras)

CS3300 - Aug 2019

Basic blocks

A graph representation of intermediate code.

Basic block properties

- The flow of control can only enter the basic block through the first instruction in the block.
- No jumps into the middle of the block.
- Control leaves the block without halting / branching (except may be the last instruction of the block).

The basic blocks become the nodes of a flow graph, whose edges indicate which blocks can follow which other blocks.



V.Krishna Nandivada (IIT Madras) CS3300 - Aug 2019 V.Krishna Nandivada (IIT Madras) CS3300 - Aug 2019

Example

```
unsigned int fib(m)
   unsigned int m;
                                                      receive m (val)
{ unsigned int f0 = 0, f1 = 1, f2, i;
                                                      f0 ← 0
   if (m <= 1) {
                                                      f1 ← 1
      return m;
                                                      if m <= 1 goto L3
  }
                                              5
                                                      i ← 2
   else {
                                                  L1: if i <= m goto L2
      for (i = 2; i \le m; i++) {
                                              7
                                                      return f2
                                              8
         f2 = f0 + f1;
                                                  I.2: f2 \leftarrow f0 + f1
         f0 = f1;
                                              9
                                                      f0 ← f1
                                             10
         f1 = f2;
                                                      f1 ← f2
                                             11
                                                      i \leftarrow i + 1
      }
                                             12
                                                       goto L1
      return f2;
                                             13 L3: return m
```

- receive specifies the reception of a parameter. Why do we want to have an explicit receive instruction? To specify the parameter name and the parameter-passing discipline (by-value, by-result, value-result, reference); also gives a definition point.unknown and undefined
- What is the control structure? Obvious?

V.Krishna Nandivada (IIT Madras)

CS3300 - Aug 2019

5/19

Deep dive - Basic block

Basic block definition

- A <u>basic block</u> is a maximal sequence of instructions that can be entered only at the first of them
- The basic block can be exited only from the last of the instructions of the basic block.
- Implication: First instruction can be a) first instruction of a routine, b) target of a branch, c) instruction following a branch or a return.
- First instruction is called the leader of the BB.

How to construct the basic block?

- Identify all the leaders in the program.
- For each leader: include in its basic block all the instructions from the leader to the next leader (next leader not included) or the end of the routine, in sequence.

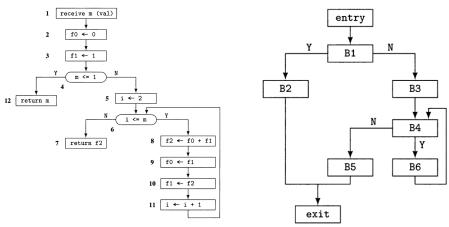
CS3300 - Aug 2019

What about function calls?

- In most cases it is not considered as a branch+return. Why?
- Problem with setjmp() and longjmp()? [self-study]



Example - flow chart and control-flow



- The high-level abstractions might be lost in the IR.
- Control-flow analysis can expose control structures not obvious in the high level code. Possible?Loops constructed from if and goto



V.Krishna Nandivada (IIT Madras)

CS3300 - Aug 2019

6/1

Example 2

for
$$i=1 ... 10$$
 do $a[i,i] = 1.0;$

1) i = 1i = 1t1 = 10 * it2 = t1 + it3 = 8 * t2t4 = t3 - 88a[t4] = 0.0j = j + 1if j <= 10 goto (3) 10) i = i + 1if i <= 10 goto (2) i = 1t5 = i - 1t6 = 88 * t515) a[t6] = 1.0 i = i + 1

17) if i <= 10 goto (13)

Goal: when the value of a variable will be used next.

```
L1: x = \dots
L2: y = x
```

Statement L2 uses the value of x computed (defined) at L1.

We also say x is live at L2.

• For each three-address statement x = y + z, what is the next use of x, y, and z?



V.Krishna Nandivada (IIT Madras)

CS3300 - Aug 2019

Algorithm to compute next use information

Input: A basic block *B* of three-address statements. We assume that the symbol table initially shows all non-temporary variables in B as being live on exit.

Output: At each statement L : x = y op z in B, we attach to L the liveness and next-use information of x, y, and z.

begin

List *lst* = Starting at last statement in B and list of instructions obtained by scan backwards to the beginning of B;

foreach statement L: x = y op $z \in lst$ do

Attach to statement L the information currently found in the symbol table regarding the next use and liveness of x, y, and z; In the symbol table, set x to "not live" and "no next use."; In the symbol table, set y and z to "live" and the next uses of y and zto L:

end

end

Q: Can we interchange last two steps?



Compute next-use information

- We want to compute next use information within a basic block.
- Many uses: For example: knowing that a variable (assigned a register) is not used any further, helps reassign the register to some other variable. Any other?



V.Krishna Nandivada (IIT Madras)

CS3300 - Aug 2019

CFG - Control flow graph

Definition:

- A rooted directed graph G = (N, E), where N is given by the set of basic blocks + two special BBs: entry and exit.
- And edge connects two basic blocks b_1 and b_2 if control can pass from b_1 to b_2 .
- An edge(s) from entry node to the initial basic block(s?)
- From each final basic blocks (with no successors) to exit BB.



V.Krishna Nandivada (IIT Madras) CS3300 - Aug 2019 V.Krishna Nandivada (IIT Madras) CS3300 - Aug 2019

CFG continued

- successor and predecessor defined in a natural way.
- A basic block is called branch node if it has more than one successor.
- join node has more than one predecessor.
- For each basic block b:

$$Succ(b) = \{n \in N | \exists e \in E \text{ such that } e = b \to n\}$$

 $Pred(b) = \{n \in N | \exists e \in E \text{ such that } e = n \to b\}$

A region is a strongly connected subgraph of a flow-graph.



V.Krishna Nandivada (IIT Madras)

CS3300 - Aug 2019

13/19

Dominators and Postdominators

Goal: To determine loops in the flowgraph.

Dominance relation:

- Node d <u>dominates</u> node i (written d dom i), if every possible execution path from entry to i includes d.
- This relations is antisymmetric ($a \ dom \ b$, $b \ dom \ a \Rightarrow a = b$), reflexive ($a \ dom \ a$), and transitive (if $a \ dom \ b$ and $b \ dom \ c$, then $a \ dom \ c$.
- We write dom(a) to denote the dominators of a.

Immediate dominance:

- A subrelation of dominance.
- For $a \neq_{\beta}$, we say $a \ idom \ b$ iff $a \ dom \ b$ and there does not exist a node c such that $c \neq a$ and $c \neq b$, for which $a \ dom \ c$ and $c \ dom \ b$.
- We write idom(a) to denote the immediate dominator of a note it is unique.

Strict dominance:

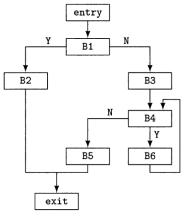
• $d \ sdom \ i$, if $d \ dominates \ i$ and $d \neq i$.

Post dominance:

- $p \ pdom \ i$, if every possible execution path from i to exit includes p.
- Opposite of dominance (i domp), in the reversed CFG (edges reversed, entrandexit exchanged).



Basic blocks - what do we get?



- entry and exit are added for reasons to be explained later.
- We can identify loops by using dominators
 - a node A in the flowgraph dominates a node B if every path from entry node to B includes A.
 - This relations is antisymmetric, reflexive, and transitive.
- back edge: An edge in the flow graph, whose head dominates its tail (example - edge from B6 to B4.
- A loop consists of all nodes dominated by its entry node (head of the back edge) and having exactly one back edge in it.

V.Krishna Nandivada (IIT Madras)

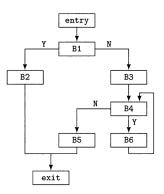
|| Dom_Comp

CS3300 - Aug 2019

14/19

Computing all the dominators

```
procedure Dom_Comp(N,Pred,r) returns Node → set of Node
  N: in set of Node
  Pred: in Node → set of Node
  r: in Node
begin
  D. T: set of Node
  n, p: Node
  change := true: boolean
  Domin: Node → set of Node
  Domin(r) := \{r\}
  for each n ∈ N - {r} do
     Domin(n) := N
  repeat
      change := false
     for each n ∈ N - {r} do
        T := N
         for each p ∈ Pred(n) do
           T ∩= Domin(p)
         D := \{n\} \cup T
         if D \neq Domin(n) then
            change := true
            Domin(n) := D
         fi
      od
  until !change
  return Domin
```



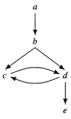
Compute the dominators.

i	Domin(i)
entry	{entry}
B1	{entry,B1}
B2	{entry,B1,B2}
В3	{entry, B1, B3}
B4	{entry, B1, B3, B4}
B5	{entry, B1, B3, B4, B5}
B6	{entry, B1, B3, B4, B6}
exit	{entry,B1,exit}
	• • •



Identifying loops

 Back edge: an edge in the flowgraph, whose head dominates its tail.(Counter example)



Has a loop, but no back edge - hence not a natural loop.

- Given a back edge $m \to n$, the natural loop of $m \to n$ is
 - the subgraph consisting of the set of nodes containing n and all the nodes from which m can be reached in the flowgraph without passing through n, and
 - 2 the edge set connecting all the nodes in its node set.
 - \odot Node *n* is called the loop header.



V.Krishna Nandivada (IIT Madras)

CS3300 - Aug 2019

17 / 19

Approaches to Control flow Analysis

Two main approaches to control-flow analysis of single routines.

- Both start by determining the basic blocks that make up the routine.
- Construct the control-flowgraph.

First approach:

- Use dominators to discover loops; to be used in later optimizations.
- Sufficient for many optimizations (ones that do iterative data-flow analysis, or ones that work on individual loops only).

Second approach (interval analysis):

- Analyzes the overall structure of the routine.
- Decomposes the routine into nested regions called intervals.
- The resulting nesting structure is called a control tree.
- A sophisticated variety of interval analysis is called <u>structural</u> analysis.



V.Krishna Nandivada (IIT Madras)

CS3300 - Aug 2019

19 / 19

Algorithm to compute natural loops

```
procedure Nat_Loop(m,n,Pred) returns set of Node
  m, n: in Node
  Pred: in Node → set of Node
begin
  Loop: set of Node
  Stack: sequence of Node
  p, q: Node
  Stack := []
  Loop := \{m,n\}
  if m # n then
     Stack #= [m]
  while Stack # [] do
     || add predecessors of m that are not predecessors of n
     || to the set of nodes in the loop; since n dominates m,
     || this only adds nodes in the loop
     p := Stack 1-1
     Stack ⊕= -1
     for each q ∈ Pred(p) do
         if q ∉ Loop then
           Loop ∪= {q}
           Stack #= [q]
        fi
     od
  od
  return Loop
      || Nat_Loop
end
```



V.Krishna Nandivada (IIT Madras)

CS3300 - Aug 2019

18/19